



GGP270 GENSET

Generating Set Powered By Perkins STAMFORD

Image for illustration purposes only

Output Ratings

Generating Set Model	Prime Power	Standby Power
1500rpm, 50 Hz / 400V	200KWe / 250KVA	220KWe / 275KVA
1800rpm, 60 Hz / 440V	225KWe / 281KVA	250KWe / 313KVA

Genset Specifications

Engine Make & Model	Perkins 1506A-E88TAG3
Origin	USA
Alternator Type	Stamford UCDI274K
Control Panel	Deap Sea - 7310
Circuit Breaker Type	3 Pole MCCB

Tropical Cooling System

Digital Electronic Governor

Turbocharged

Exceptional Power to Weight Ratio

Fuel System	%50	%75	%100
1500rpm, 50 Hz	29	42	56
1800rpm, 60Hz	33	48	63

^{*}Prime Power (I/hr)

International Standards

Engine confirm to ISO 9001: 2000, ISO 14001, ISO 10054, ISO 3046,BS 5514,DIN 6271. Alternator confirm to ISO 9001, ISO 14001, BS EN 60034, BS 5000,VDE 0530, NEMA MG32-1, IEC34 CSA C-22.2100,AS 1359, BS 1 6861, B En -6-610002:2001



RATING GUIDELINES

PRIME POWER rating corresponds to ISO Standard Power for continuous operation. It is applicable for supplying electrical power at variable load for an unlimited number of hours instead of commercially purchased power. A10 % overload capability for govering purpose is available for this rating.

MAXIMUM STANDBY POWER rating corresponds to ISO Standard Fuel Stop Power. It is applicable for supplying standby electrical power at variable load in areas with well established electrical networks in the event of normal utility power failure. No overload capability is available for this rating. I hp = I kW x 1.36

Engine Technical Data

No. of Cylinders / Alignment	6 In Line
Cycle	4 Stroke
Aspiration	Turbocharged
Injection	Direct
Bore, mm	112
Stroke, mm	149
Displacement,I	8.8
Compression Ratio	16.1:1
Starting	24V Electric
Alternators, Amps	24V/45A

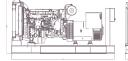
Alternator Technical Data

Alternator recinical Data	
No. of Bearings	Single Bearing
Insulation System	Class H
Excitation	Self Excited
Voltage Regulator	SX460
Protection	IP23
Temperature Rise,°C	125
Regulation	%1.0±
No. of Phases	3
No. of Poles	4

Dimensions & Weights

Length(m) Width(m) Height(m) Weight(kg) Tank Capacity(L)

3.0	1.0	1.85	2150	310





GGP270 GENSET

Generating Set Powered By SPerkins STAMFORD

Performances	1500rpm	1800rpm
Engine Efficiency	%92.7	%92.7
Engine Power Prime Power, KWm(hp) Standby Power, KWm(hp)	298)222) 327)244)	335)250) 373)278)
Alternator Prime Power, KWe	200	239.2

Lubrication System	I500rpm	1800rpm
Oil Consumption (I/hr)	-	-
Oil Sump Capacity,I	36	36
Oil System Capacity Include Filters,I	41	41

Cooling System	I500rpm	1800rpm
Heat Radiation from Engine and Alternator, Power KW	15	12
Heat Rejection to Coolant a Lube Oil at Standby Power, K		120
Radiator Cooling Air Flow, m³/min (cfm)	13066.18)370)	17021.34)482)
Coolant Capacity, I	29.6	29.6

Intake & Exhaust System	1500rpm	1800rpm
Air Flow Combustion at Standby Power, m³/min(cfm)	530)15)	699.217)19.8)
Heat Rejection Exhaust at Standby Power, KW	170	204
Exhaust Gas Temperature at Standby °C	558	496
Max Allowable Back Pressure in Exhaust Line, Kpa	10.0	10.0
Exhaust Gas Flow at Standby Power, m³/min(cfm)	1426)40.4)	1726.85)48.9)

Accessories	
Oil Drain Pump	Anti-Vibration Pads
Stainless Steel Flexible	Battery Disconnector Switch
Standard Silencer	Fuel Tank Base Frame for 8hrs

Control Panel Readings

- AC volts, AC currents, DC volts, frequency, rpm, hour counter, power factor.
- Low oil pressure, high water temparature, boost pressure and temperature, KW, KWh, KVA, KVAR, fuel consumption, relative load
- Oil pressure, water temparature, low oil level, high oil temperature
- DC alternator failure, over speed, over crank (Fail to start), over under voltage, over under current, any sensor failure
 • Low coolant level - Configurable inputs&outputs
- Upgradable for GSM network connection, Signal SMS messages.

Optional Equipment

- Engine
- -Coolant heater
- -Oversize batteries
- -Extra fuel pre-filter water separator
- Alternator
- -Permanent magnet generator (PMG)
- -Upgrade to 3 phase sensing AVR
- -Qadrature droop kit
- -Anti-condensation heater
- -Air inlet filters
- General
- -Upgrade to modular controller for paralleling
- -Upgrade to 4 pole circuit breaker
- -Battery charger
- -Automatic transfer switch
- -Fuel level switch High / Low for alarm and control
- -Fuel transfer pump Automatic / Manual
- -Residential grade silencer
- -Weather protective and acoustic enclosure.

Spare Parts Kit (Optional)	Genuine - Perkins

Oil filter, full flow	(1)
Fuel filter	(1)
Fuel pre-filter water separator	(1)
Air filter	(1)
Fan belt set	(1)
Alternator belt set	(1)

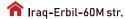
General Information

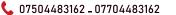
Documentation

Engine instruction book-English Alternator manual- English Wiring diagram

One year or 1000 thousand hours whichever elapsed first against all defects in material / or workmanship, subject to the terms and conditions of the Manufacturer's warranty.







www.gorangroup.com

